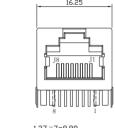
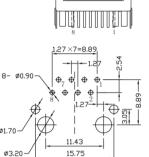
RJ45 Connector

14 - DNL

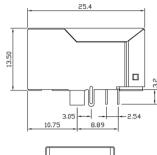


- RJ45 Connector with 100/1000 Base-T
- Integrated Magnetics
- Port: 1
- Dim: 25.4mm
- TAB-UP WO LEDs



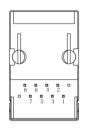


SUGGESTED PCB LAYDUT(TDP VIEW)




(PQ)

TOPTEK®




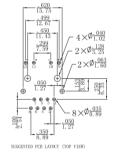
RJ45 Connector

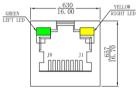
1 - BENL

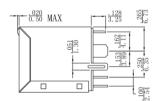


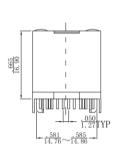
- RJ45 Connector with 10/100 Base-T
- Integrated Magnetics
- Port: 1
- Vertical RJ45 With LEDs











RJ45 Connector

110 – BENL



- RJ45 Connector with 100/1000 Base-T
- Integrated Magnetics
- Port: 1

2- ∅1.60

Vertical RJ45 With LEDs

